

ATS" LINE GENERATOR SWITCHES

- Automatic Power Transfer
- Smooth, Quiet Operation Even
 With Low Line Voltage
- A Range of Amperage Ratings;
 120 Volt and 120/240 Volt Service
- Two Year Warranty

ATS™ Line Generator Switches provide safety and convenience for RV'ers. ATS models switch power from shoreline to generator with a flick of the generator switch. No unplugging the shoreline cord and replugging into generator needed. Eliminated is any handling of the shoreline cord, which is dangerous during storms. Quality components ensure smooth power transfer.

ATS5070 For 30- and 50-amp service. Designed for simple field service. 70-amp neutral capability is available for "in phase" generators. Flanged Inlet (FI) option allows plug-in to a pre-wired shoreline cord input.

ATS and ATS Option "A" For 30-amp, 120-volt systems. Units install directly on Parallax power centers and Model 80 distribution panels. Can be ordered pre-installed as "ATS Option A," or as "ATS" for aftermarket installation. Same electrical characteristics as the stand-alone ATS30.

ATS30 For 30-amp, 120-volt systems. A 1,000-watt bridge relay minimizes electrical surges. Streamline size of only 5-1/8" high.







ATS/ ATS Option 'A'

ATS30

The Power To Bring People & Places Together.



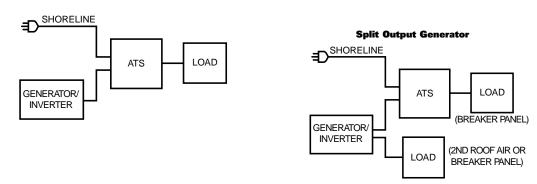
Safe, Convenient Power Transfer

Quality Components

Two Year

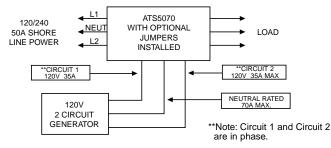
Warranty

Typical Installations: ATS30

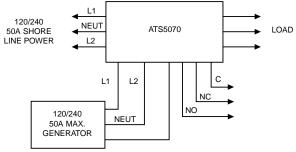


Typical Installations: ATS5070

Installation for neutral rated 70 amp capability with "in phase" generators (optional jumpers installed).



Installation for 120/240 Volt 50A Max. Generators



• Maximum generator: 12 KW • Enclosure: UL Type 1 - 16 GA Steel • Not ignition protected. Note: Rated for 50 amperes per leg L1, L2 with 70 ampere neutral when L1 and L2 are in phase (optional jumpers must be installed for this application).

ATS™ Line Generator Switches Specifications

							
Model Number	Item Description	AC Rating	Height	Dimensions Width	Depth	Weight	UPC No. 1-80347-
ATS/Option A	Line Generator Switch	120 volts/30 amps 120 volts/30 amps	6" 5.125"	4.75" 8.687"	4" 4.125"	3 lbs. 4 lbs.	00088-5 00060-1
ATS5070	Line Generator Switch	120/240 volts 50 amps	8"	8"	4.75"	7.5 lbs.	00056-4
ATS5070FI	Line Generator Switch with Flanged Inlet	120/240 volts 50 amps	10.25"	8.25"	5.25"	10.5 lbs.	00090-8
ATS5070MB	Line Generator Switch with Mounting Bracket	120/240 volts 50 amps	5"	8"	11"	11 lbs.	00066-3

Specifications subject to change without notice.



Sales Office

425 Sycamore Street
Anderson, IN 46016
800-443-4859 • Fax 765-608-5036
www.parallaxpower.com

Corporate Office 5508 128th Street E. Puyallup, WA 98373